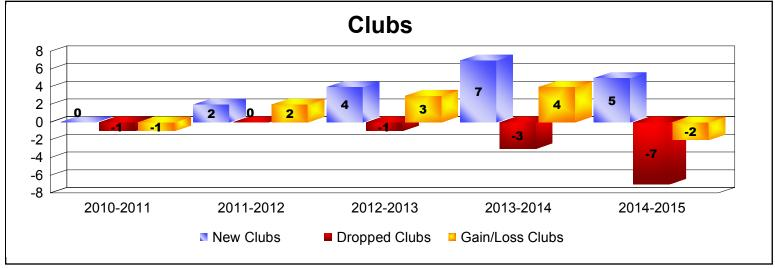
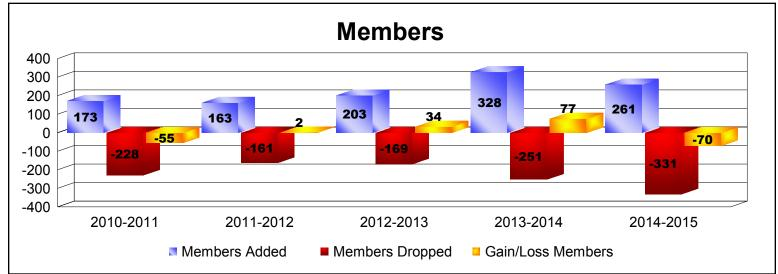
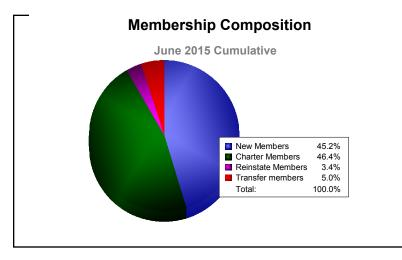
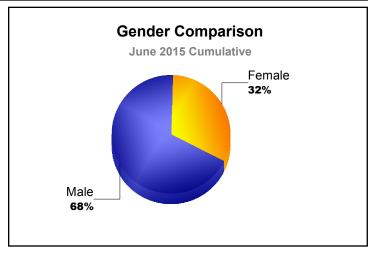
District 2 X2 As of June 2015 Cumulative

Year	New Clubs	Dropped Clubs	Gain/ Loss Clubs	New Members	Charter Members	Reinstate Members	Transfer Members	Total Member Added	Total Members Dropped	Gain/ Loss Members
2010-2011	0	-1	-1	101	0	67	5	173	-228	-55
2011-2012	2	0	2	96	54	8	5	163	-161	2
2012-2013	4	-1	3	92	97	6	8	203	-169	34
2013-2014	7	-3	4	136	172	9	11	328	-251	77
2014-2015	5	-7	-2	118	121	9	13	261	-331	-70
Average	4	-2	1	109	89	20	8	226	-228	-2









MBR0065 Page 1 of 1 7/23/2015 9:11:42AM